

Advanced Analytics

+ Supply Chain

Expert
Guidance

Supercharge your supply chain with our data analytics solutions, providing you with actionable insights and tools to capitalize on growth opportunities.

- Easy Integration with Business Systems
- Al/Machine Learning Driven
- Location-Based Intelligence

Contact us today!
781-883-5218
connections@esplogisticstech.com

### **Visualization**

ESP provides a holistic, visual view of what is happening in every step of your logistics journey through a simple dashboard.

Real-time location tracking



Frequent bottlenecks at crossing, route to overpass

Bad weather up ahead: New ETA: 2:30pm



See all assets on visual map



## **Time & Space Network**

Imagine having all past and real-time data and the factors that affect your operation at your fingertips. Based on all those conditions, get the best strategies in the blink of an eye through our Time & Space Network in one dashboard.

#### One Dashboard

Past & Real-time information

Environmental conditions & factors

Al/machine learning

















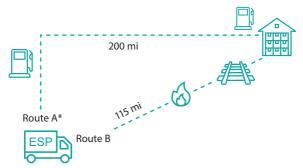
Provides quick real-time strategies



## **Insightful Data**

ESP not only helps you get data, but helps you understand each point, suggests which ones are relevant, and helps formulate strategies.

Route A: New paved roads and gas station available near time truck needs refueling

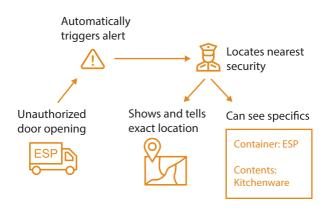


Route B: Busy railroad crossing and prone to fires at this time of the month

And more.....

## **Security & Monitoring**

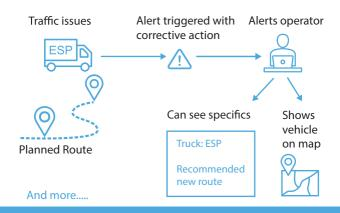
Stolen and lost goods from containers cost billions each year. One way ESP solves this is through timely alerts to security when an exception happens.



And more.....

# **Alerting & Notifications**

Improper positioning of assets can be a major problem and it can be hard to take corrective action once that happens. ESP provides advanced notice of issues so you can take corrective action quickly.



Contact us today! 781-883-5218 connections@esplogisticstech.com